## Welcome and thank you for joining!

The webinar will begin momentarily



You're on mute (Attendees will be in listen-only mode)



We won't be able to see your video – we're sure you look great, though!

(Video capability is disabled for attendees)



You've got questions?
We've got answers!

(Q&A is enabled, and questions will be answered live, pending time is available)



You're going to love this so much, you'll want to see it again!

(Replays of all our webinars are available in our **Learning Center** at **abaretirement.com**; today's webinar is being recorded and will be posted in the coming weeks)



#### Built by **LAWYERS**, Powered by **PROS**®







# New Year, New Markets? 2024

# ABA Retirement Funds Program Tuesday, January 30

This report has been prepared for the sole use by the ABA RF Program. It is not for further distribution or communication to any other person or entity.

CN3349294\_0126

## **Agenda**

► ABA Retirement Funds ▶ Welcome **Investment Platform** ► Introductions ► 2023 Market ▶ Program Resources Review and Information ► 2024 Economic ►Q&A Outlook

# **Meet the presenters**





K. Rebecca Chandler

Head of Client Service for the

ABA Retirement Funds Program

Voya Financial

Registered Representative of Voya Financial Partners, LLC (member SIPC)



Matthew Parlengas
Portfolio Manager
Mercer

## **2023 Market Review**

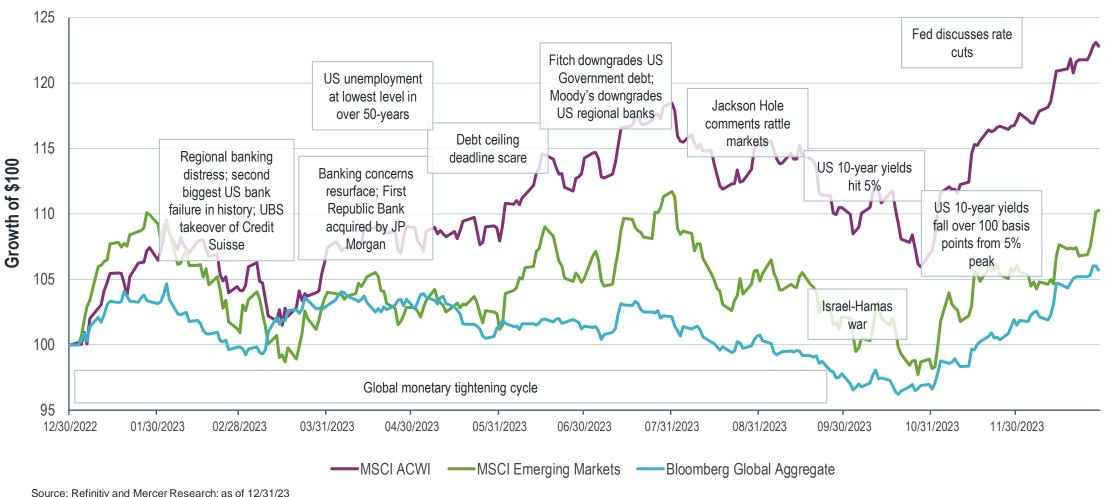


## **Poll Question:**

## Which of these 2023 events impacted the market?

- a) Regional Banking Crisis
- b) Fitch Downgrade of US Debt
- c) Israel Hamas War
- d) All of the above

## Markets and major developments

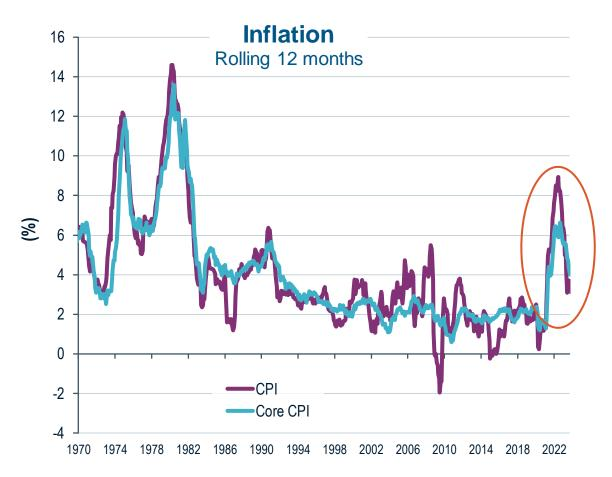


All indices in USD. Total return indices for MSCI ACWI, S&P 500, MSCI EAFE, MSCI Emerging Markets and Bloomberg US Aggregate. Price returns for NASDAQ.

Note: For visual reasons, events might not exactly pinpoint to the day they actually happened. We do not imply a direct causal relationship between market movements and every single event. © 2024 Mercer (US) LLC. All rights reserved.

## **Inflation**

#### Expectations vs. Reality



#### Our 2023 Outlook

- Inflation to play key role in market performance
- Softness of landing in question

#### **What Actually Happened**

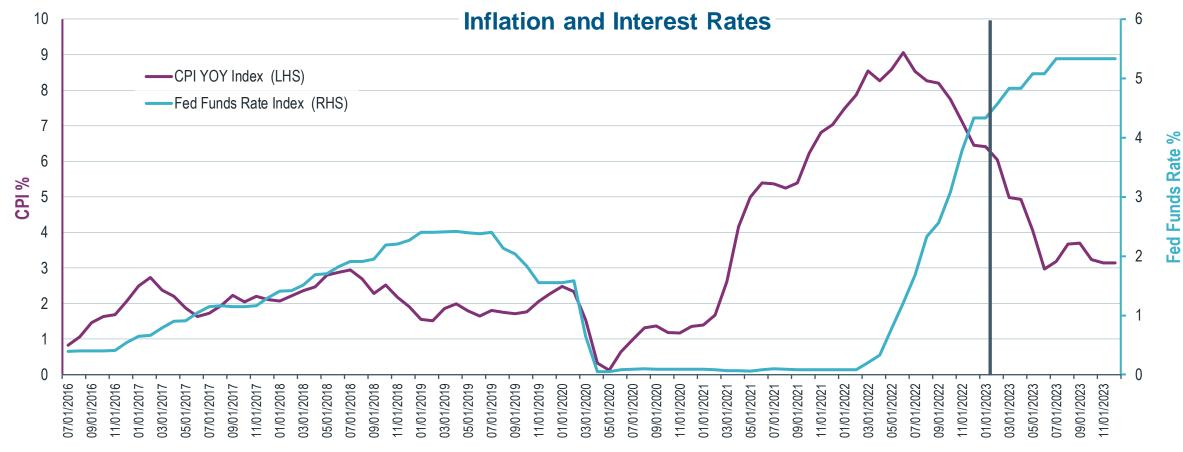
- After one of the most aggressive hiking cycles in history, inflation is beginning to soften
- Fed pauses towards the end of the year

CPI: Consumer price index – measure of the cost of living Core CPI: CPI excluding energy and food prices

Source: Bloomberg; through 12/31/23 © 2024 Mercer (US) LLC. All rights reserved.

## Inflation and interest rates

#### Fed is hiking rates to combat inflation



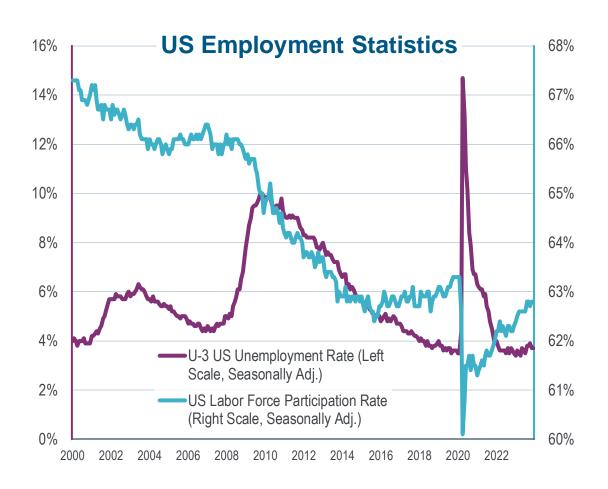
CPI: Consumer price index – measure of the cost of living

Source: Bloomberg

© 2024 Mercer (US) LLC. All rights reserved.

### Recession

#### Expectations vs. Reality



#### Our 2023 Outlook

- Higher rates to affect asset prices
- Employment to hold strong

#### **What Actually Happened**

- Growth remains resilient despite hawkish stance from Fed
- US unemployment at lowest level in over 50 years

Source: Bureau of Labor Statistics; as of 12/31/23 © 2024 Mercer (US) LLC. All rights reserved.

## **Geopolitics**

## Expectations vs Reality



#### Our 2023 Outlook

- Escalation in conflicts between Ukraine and Russia
- China / Taiwan

#### **What Actually Happened**

- Ongoing war in Ukraine but no escalation
- Israel officially declares war on Hamas
- China / Taiwan muted

## **Financial markets**

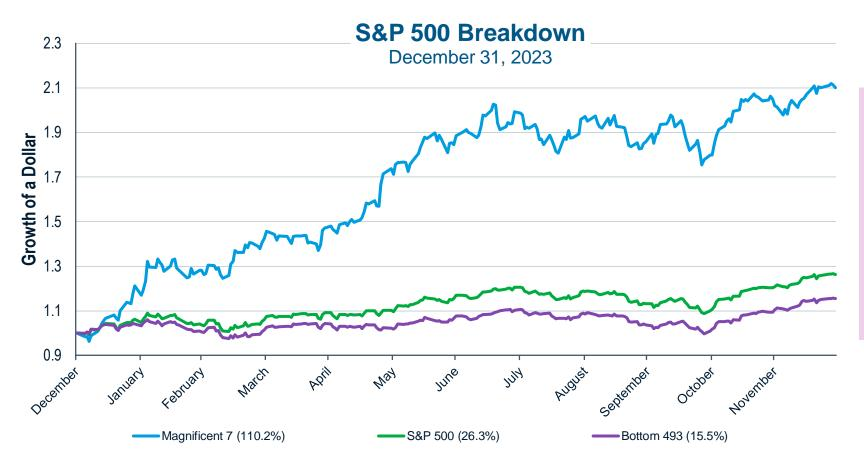
#### Significant reversal from 2022

- Despite hawkish Fed and geopolitical tensions, markets remained resilient in 2023
- US markets outperformed international
  - Information technology leads after euphoria over Artificial Intelligence ("Al")
  - China struggles to rebound after COVID-19 reopening
- Short-term volatility around banking crisis and Fitch downgrade didn't slow down a strong year



Source: Standard & Poor's, Russell, MSCI Barra, NAREIT, Bloomberg; as of 12/31/23

## **Technology soars in 2023**



The Magnificent 7 continue to trade at a substantial valuation premium to the broader market, suggesting valuation risk if earnings growth fails to meet high expectations in the future.

Magnificent 7 Includes: Apple, Amazon, Alphabet, NVIDIA, Microsoft, Meta (Facebook), Tesla

Source: Bloomberg as of 12/31/2023.

# **2024 Economic Outlook**



# **Poll Question:**

Do you think we will go into recession next year?

- a) Yes
- b) No

## 2024 Outlook

#### **Central banks**



- In developed markets, central banks cutting rates during a period of economic strength
- Soft landing firmly on the table
- The People's Bank of China likely to continue supporting growth

#### Growth



- Many economies overheating, potential for future softness
- Focus on lagging economies in EM for next leg of growth
- Artificial Intelligence?

#### Inflation



- Sticky wage growth could perpetuate inflation
- Core inflation expected to fall with continued central bank action

### 2024 Outlook

## **Equities**



- Valuation dispersion remains wide, particularly among Magnificent 7
- Continued dollar strength could provide tailwind for non-US equities
- Backdrop for Chinese equities still strong (this could be the year!)

#### **Fixed Income**



- Despite a stronger 2023, higher rates still supportive of fixed income
- Bond yields have risen to near two-decade highs and offer the prospect of stronger returns than previous years

#### **Alternatives**



- With inflation falling, real assets could continue to come under pressure
- Overblown pessimism on real estate, particularly office, could benefit REITs

## **ABA Retirement Funds Investment Platform**



## **ABA** Retirement Funds investment structure



#### **RETIREMENT DATE FUNDS**

- 2060 Retirement Date Fund
- 2055 Retirement Date Fund
- 2050 Retirement Date Fund
- 2045 Retirement Date Fund
- 2040 Retirement Date Fund
- 2035 Retirement Date Fund
- 2030 Retirement Date Fund
- 2025 Retirement Date Fund
- 2020 Retirement Date Fund
- Post Retirement Date Fund

#### **TARGET RISK FUNDS**

- Conservative Risk Fund
- Moderate Risk Fund
- Aggressive Risk Fund

# PATH 2 I'm saving for retirement

#### **U.S. EQUITY FUNDS**

- Large Cap Equity Fund
- Large Cap Index Equity Fund
- · Small-Mid Cap Equity Fund
- Small-Mid Cap Index Equity Fund
- All Cap Index Equity Fund

#### **NON-U.S. EQUITY FUNDS**

- International All Cap Equity Fund
- International Index Equity Fund

#### **FIXED INCOME FUNDS**

- Bond Core Plus Fund
- Bond Index Fund
- Stable Asset Return Fund

#### NON-TRADITIONAL DIVERSIFYING FUNDS

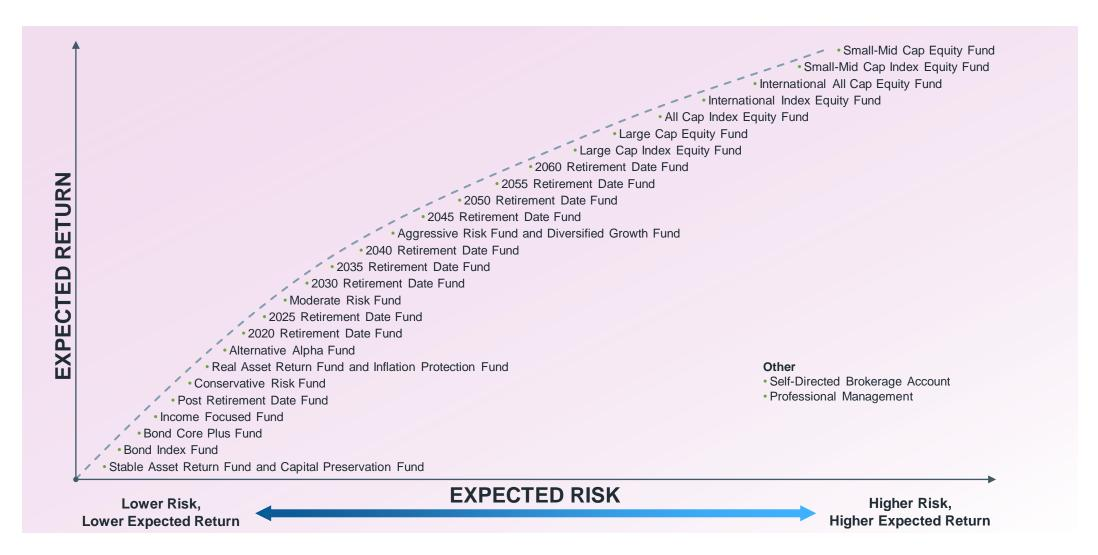
- Real Asset Return Fund
- Alternative Alpha Fund

# PATH 3 I'm retired or almost there

#### **RETIREE FUNDS**

- Capital Preservation Fund
- Income Focused Fund
- Inflation Protection Fund
- Diversified Growth Fund

## **Expected risk and return illustration**



Note: This graph is not to scale and is intended to illustrate the rank order of the expected risk, as measured by standard deviation, of each investment option. The risk and return assumptions are based on Mercer's Capital Market Assumptions (20-year) as of April 2022. Expected return is no guarantee of future performance

# **Program Resources and Information**



## Need help?

#### **Financial Planning**

Offered through Voya Financial Advisors ("VFA")



The Be Ready! Service<sup>1</sup> is for participants who wish to discuss their **overall financial situation** (e.g., managing school debt, retirement savings, personal savings goals). They will receive a free personalized action plan for key savings goals.<sup>2</sup>

#### **Online Advice**

Offered through Voya Retirement Advisors ("VRA")



This no-cost interactive tool is a web-based service for the investor seeking advice to help make their own decisions for their retirement plan account.<sup>3</sup>

- <sup>1</sup> Financial Professionals are investment advisor representatives and registered representatives of, and securities and investment advisory services are offered through Voya Financial Advisors, Inc. (member SIPC).
- <sup>2</sup> Please note, Employers can not access Participant personal information provided through Be Ready! Services. For more complex situations, your VFA Representative can design a complete financial plan for a fee of up to \$1,500. Neither the Financial Snapshot or the full financial plan include investment recommendations for in-plan assets.
- <sup>3</sup> IMPORTANT: Forecasts, projected outcomes or other information generated regarding the likelihood of various investment outcomes are hypothetical in nature, do not reflect actual investment results and are not guarantees of future results. In addition, results may vary each time a forecast is generated for you. Advisory Services provided by Voya Retirement Advisors, LLC ("VRA"). VRA is a member of the Voya Financial ("Voya") family of companies. For more information, please read the Voya Retirement Advisors Disclosure Statement, Advisory

#### **Professional Management**

Offered through Voya Retirement Advisors ("VRA")



This fee-based service is designed for the investor who would rather have investment professionals manage their retirement plan account on an ongoing basis.<sup>3</sup>

# For more information: Visit the Participant Resources section of abaretirement.com



Services Agreement and the ABA Retirement Funds Program's ("Program's") Fact Sheet. These documents may be viewed online by accessing the advisory services link(s) through the Program's web site at abaretirement.com after logging in. You may also request these from a VRA Investment Advisor Representative by calling the Program's information line at 800.348.2272. Financial Engines Advisors L.L.C. ("FEA") acts as a sub advisor for VRA. FEA is a federally registered investment advisor. Neither VRA nor FEA provides tax or legal advice. If you need tax advice, consult your accountant, or if you need legal advice, consult your lawyer. Future results are not guaranteed by VRA, FEA or any other party and past performance is no guarantee of future results. Edelman Financial Engines® is a registered trademark of Edelman Financial Engines, LLC. All other marks are the exclusive property of their respective owners. FEA and Edelman Financial Engines, LLC are not members of the Voya family of companies. ©2023 Edelman Financial Engines, LLC. Used with permission.

### **Contact us**



Website: abaretirement.com





Email at contactus@abaretirement.com



Call the toll-free automated phone line at 800.348.2272

 Use the 24-hour phone system or speak with a Customer Service Associate (8am-8pm ET)

If you are interested in learning more about the Program, please email joinus@abaretirement.com

## Important notices

References to Mercer shall be construed to include Mercer LLC and/or its associated companies.

All units of the collective investment funds offered by Mercer Trust Company LLC (MTC) are exempt from registration under the Securities Act of 1933, and the funds are exempt from regulation under the Investment Company Act of 1940. The units are not insured by the Federal Deposit Insurance Corporation, are not deposits or other obligations of, and are not guaranteed by MTC or any of its affiliates. An investment in units of the funds involves investment risks, including possible loss of principal invested. Please refer to the Mercer Wise 401(k) Program Disclosure and Offering Memorandum for more information.© 2023 Mercer LLC. All rights reserved.

This contains confidential and proprietary information of Mercer and is intended for the exclusive use of the parties to whom it was provided by Mercer. Its content may not be modified, sold or otherwise provided, in whole or in part, to any other person or entity without Mercer's prior written permission.

Mercer does not provide tax or legal advice. You should contact your tax advisor, accountant and/or attorney before making any decisions with tax or legal implications.

The assets under advisement data (AUA Data) reported here include aggregated assets under advisement for Mercer Investments LLC and their affiliated companies globally (Mercer). The AUA Data have been derived from a variety of sources, including, but not limited to, third-party custodians or investment managers, regulatory filings, and client self-reported data. Mercer has not independently verified the AUA Data. Where available, the AUA Data are provided as the date indicated (the Reporting Date). To the extent information was not available as of the Reporting Date; information from a date closest in time to the Reporting Date, which may be of a date more recent in time than the Reporting Date, was included in the AUA Data. The AUA Data include assets of clients that have engaged Mercer to provide project-based services within the 12-month period ending on the Reporting Date. The assets under management data (the AUM Data) reported here include aggregated assets for which Mercer Investments LLC (Mercer Investments) and their global affiliates provide discretionary investment management services as of the dates indicated. The AUM Data reported here may differ from regulatory assets under management reported in the Form ADV for Mercer Investments. For regulatory assets under management, please see the Form ADV for Mercer Investments which is available upon request by contacting Compliance Department, Mercer Investments, 99 High Street, Boston, MA 02110.

The findings, ratings and/or opinions expressed herein are the intellectual property of Mercer and are subject to change without notice. They are not intended to convey any guarantees as to the future performance of the investment products, asset classes or capital markets discussed.

This does not constitute an offer or a solicitation of an offer to buy or sell securities, commodities and/or any other financial instruments or products or constitute a solicitation on behalf of any of the investment managers, their affiliates, products or strategies that Mercer may evaluate or recommend.

For Mercer's conflict of interest disclosures, contact your Mercer representative or see mercer.com/conflicts of interest.

This does not contain investment advice relating to your particular circumstances. No investment decision should be made based on this information without first obtaining appropriate professional advice and considering your circumstances. Mercer provides recommendations based on the particular client's circumstances, investment objectives and needs. As such, investment results will vary and actual results may differ materially.

## Important information

Please read the Annual Disclosure Document (April 2023) carefully before investing. This Disclosure Document contains important information about the Program and investment options. For email inquiries, contact us at: contactus@abaretirement.com.

Registered representative of Voya Financial Partners, LLC (member SIPC).

Voya Financial Partners is a member of the Voya family of companies ("Voya"). Voya, the ABA Retirement Funds, and Mercer Trust Company are separate, unaffiliated entities, and not responsible for one another's products and services.

References to Mercer and Mercer Trust Company in this presentation shall be construed to include Mercer and/or its associated companies.

This presentation contains confidential and proprietary information and is intended for the exclusive use of the parties to whom it was provided. Its content may not be modified, sold or otherwise provided, in whole or in part, to any other person or entity, without prior written permission.

Investing involves risk. The value of your investment will fluctuate over time and you may gain or lose money.

# Q & A





# Thank You

Built by **LAWYERS**, Powered by **PROS**®

ABA Retirement Funds Program
P.O. Box 990073
Hartford, CT 06199
800.826.8901
joinus@abaretirement.com
abaretirement.com
© 2024 ABA Retirement Funds Program

